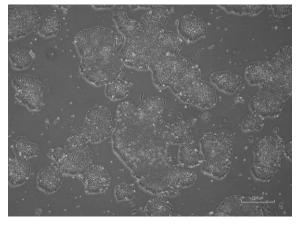
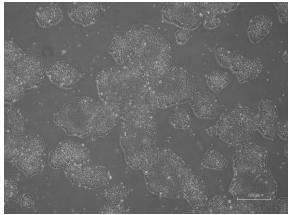


## [ cira-jk-0097 ] Morphology of iPSC colonies

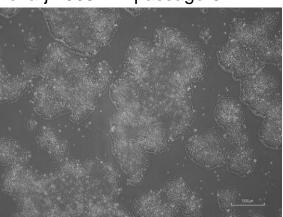
cira-jk-0097-A: passage-3

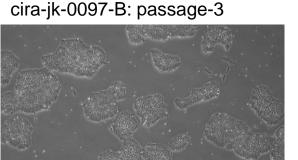


cira-jk-0097-C: passage-3

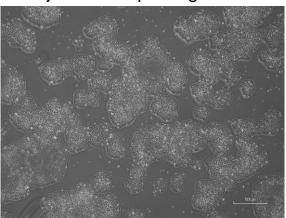


cira-jk-0097-E: passage-3

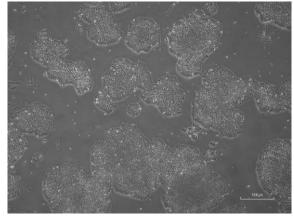




cira-jk-0097-D: passage-3



cira-jk-0097-F: passage-3



( All images were captured at 4x magnification )



This project was supported by AMED, Japan Agency for Medical Research as a research program of "Construction of comprehensive iPSC library on Japanese healthy donors".

Copyright © 2019 Centre for iPS Cell Research and Application, Kyoto University. All rights reserved